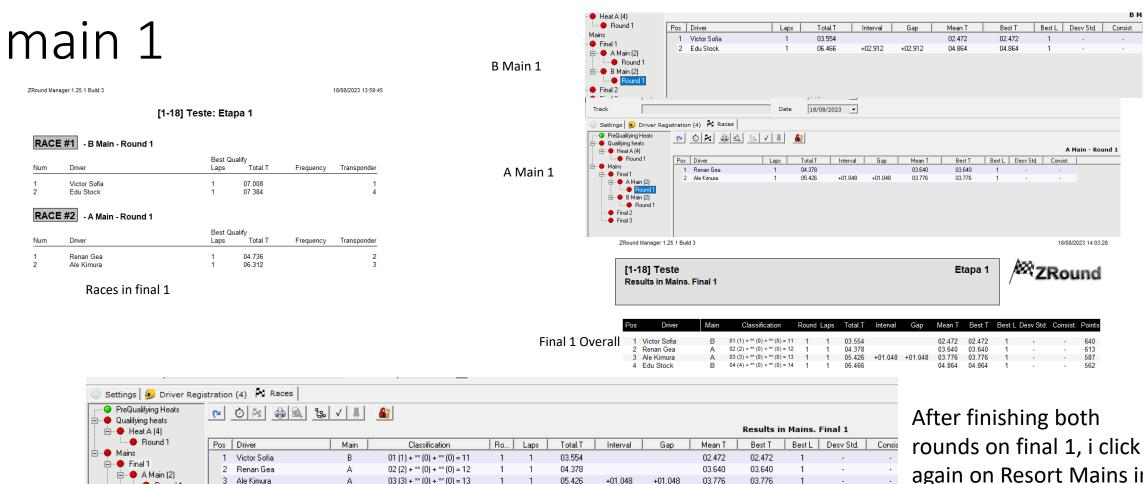
Qualy

Championship [1-18] Test	e		Ev	ent					-						
Description Etapa 1			Cl	ass	1-18	•									
Track			Da	ate	18/08/2	2023 💌									
🔅 Settings 🛛 🕖 Driver Reg	istratio	n (4) H. Races													
 PreQualifying Heats Qualifying heats 	-		₽ <	A ?								Re	esults in Q	ualifying	Heats
 PreQualifying Heats Qualifying heats Heat A (4) Round 1 	6		<mark>⊫ √ 県</mark>	8 0	-	Total. T	Interval	Gap	Mean T	Best T	Best L	Re Desv Std.	sults in Q Consist.	ualifying Motor	Heats Chassis
PreQualifying Heats Qualifying heats Heat A (4)	6				Laps 1	Total.T 04.736	Interval	Gap	Mean T 04.736	Best T 04.736	Best L		_		
 PreQualifying Heats Qualifying heats Heat A (4) Round 1 	Pos	Driver	Heat		-		Interval	Gap +01.576			Best L 1 1		Consist.		
 PreQualifying Heats Qualifying heats Heat A (4) Round 1 	Pos 1 2	Driver Renan Gea	Heat A		-	04.736			04.736	04.736	Best L 1 1 1		Consist.		

After the qualy, i click on Generate Mains



06.466

1

1

The second final is sorted correctly! But after clicking it, we can already see that some of the results of the first final desapear

4 Edu Stock

В

04 [4] + ** [0] + ** [0] = 14

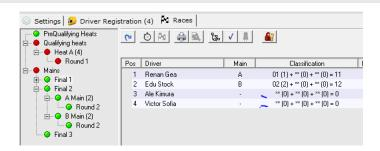
🔶 Round 1

- 🔴 Round 1

🚊 🔶 B Main (2)

🔶 Final 2

🔶 Final 3



04.864

04.864

again on Resort Mains in order to prepare the Final 2

Main	2			B Main 2	Hound 1 Final 1 Final 2 Final 2 Final 2 B Main (2) B Main (2) Final 3	Pos Unver 1 Ale Kimura 2 Edu Stock	Laps 1 1	l otal. 1 04. 430 05. 398	Interval +00.968	trap +00.968	Mean I 03.304 03.632	03.304 03.632	<u> BestL L</u> 1 1
Second final is sorted Correctly with the Results of final 1	[1-18 RACE #1 - A Main - Round 2 Num Driver 1 Victor Sofia 2 RACE #2 - B Main - Round 2 Num Driver 1 Ale Kimura 2 Edu Stock	1 03.554 1 04.378 Best Qualify	aquency Transponder 1 2 aquency Transponder 3 4	A Main 2	 Settings PreQualifying Heats Qualifying heats Heat A (4) Round 1 Final 1 Final 2 Final 2 A Main (2) B Main (2) Round 2 	egistration (4) Races Pos Driver 1 Renan Gea 2 Victor Sofia	Ego ✓	Total.T 03.397 06.445	Interval +03.048	Gap +03.048	Mean T 02.544 05.016	Best T 02.544 05.016	

·····															
 PreQualifying Heats Qualifying heats 	6	0 🖄 🌲 💃	. ✓ 🛔	a											
📄 🔶 Heat A (4)											Results i	n Mains.	Final 2		
🛛 🔶 Round 1	Pos	Driver	Main	Classification	Ro	Laps	Total.T	Interval	Gap	Mean T	Best T	Best L	Desv Std.	Consist.	Poi
🖻 🔶 Mains	1	Renan Gea	A	** (0) + 01 (1) + ** (0) = 11	2	1	03.397			02.544	02.544	1			640
i∃…	2	Ale Kimura	В	** (0) + 02 (2) + ** (0) = 12	2	1	04.430			03.304	03.304	1			613
Erre A Main (2)	3	Edu Stock	В	** (0) + 03 (3) + ** (0) = 13	2	1	05.398	+00.968	+00.968	03.632	03.632	1			587
Bound 2	4	Victor Sofia	А	** (0) + 04 (4) + ** (0) = 14	2	1	06.445			05.016	05.016	1			562
● B Main (2) ● Final 3															

Results From the second final are already show, but results from final one are not counter.

ats 💽										Resu	lts in Mai	ins		
Pos	Driver	Main	Classification	Ro	Laps	Total. T	Interval	Gap	Mean T	Best T	Best L	Desv Std.	Consist.	Poi
1	Renan Gea	A	02 (2) + 01 (1) + ** (0) = 3	2	1	03.397			02.544	02.544	1		-	640
2	Victor Sofia	В	01 (1) + ** (0) + ** (0) = 11	1	1	03.554			02.472	02.472	1			613
3	Ale Kimura	В	** (0) + 02 (2) + ** (0) = 12	2	1	04.430	+00.876	+00.876	03.304	03.304	1			587
4	Edu Stock		(0) + (0) + (0) + (0) = 0	0	0	00.000			00.000	00.000	0			562
2) 4 nd 3 2) nd 3 3			(0) . (0) . (0) - 0	0	0	00.000			00.000	00.000	0			

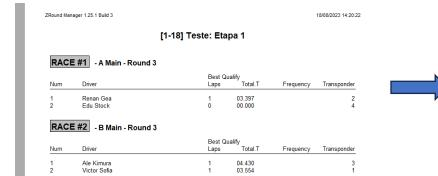
After Looking at the mains overall classification, we are able to see that some of the results are not beeing computed in the overall classification. Some drivers, doesnt have any results at all

Main 3

The 3rd main is sorted randomly and it does not consider the results of the previous main. So in order to have the correct grid, we have to move the drivers manually

Wrong







····	6		√ #								Results in	Mains.	Final 3	
- e Round 1	Pos	Driver	Main	Classification	Ro	Laps	Total.T	Interval	Gap	Mean T	Best T	Best L	Desv Std.	Consist.
]⊶ 🔴 Mains	1	Victor Sofia	В	** (0) + ** (0) + 01 (1) = 11	3	1	03.459			02.567	02.567	1		
i≞… ● Final 1 i∄… ● Final 2	2	Renan Gea	Α	** (0) + ** (0) + 02 (2) = 12	3	1	04.390			03.512	03.512	1	-	
Final 3	3	Ale Kimura	Α	** (0) + ** (0) + 03 (3) = 13	3	1	05.478	+01.088	+01.088	04.008	04.008	1	-	
🖻 🖷 🔴 A Main (2)	4	Edu Stock	В	(0) + (0) + (0) + 04 = 14	3	1	06.299			04.648	04.648	1	-	
Bound 3														
🖃 🔶 B Main (2)														
- Ound 3														

Results From the third final are already show correctly when you go to the individual final

Overall

Description Etapa 1			Clas	s 1-18 _▼									
Track			Date	18/08/2023 💌	RA	CE FINI	SHED						
💮 Settings 💋 Driver Reg	istration	n (4) Races											
PreQualifying Heats	6		< #	A									
😑 🔶 Heat A (4)											Resu	lts in Ma	ins
📃 🔶 Round 1	Pos	Driver	Main	Classification	Ro	Laps	Total.T	Interval	Gap	Mean T	Best T	Best L	Desv St
🗄 🔶 Mains	1	Victor Sofia	В	01 (1) + ** (0) + 01 (1) = 2	3	1	03.459			02.567	02.567	1	-
	2	Renan Gea	A	02 (2) + 01 (1) + ** (2) = 3	2	1	03.397			02.544	02.544	1	
	3	Edu Stock	В	** (4) + 02 (2) + 04 (4) = 6	2	1	05.398			03.632	03.632	1	
	4	Ale Kimura	А	03 (3) + ** (0) + 03 (3) = 6	1	1	05.426			03.776	03.776	1	

The final result Presents some results incorrectly!

The correct order should have been:

- 1 victor 2 pts
- 2 renan 3 Pts
- 3 Kimura 5 Pts
- 4 stock 7 Pts

	aces 💮 Settings		🕅 Best result						
Pos	Driver	Club	Etapa 1	Race 2	Race 3	Race 4	Race 5	TOTAL	Mean
1	Victor Sofia (Victor)		640 (1)					640	640,0
2	Renan Gea (Renan)		613 (2)					613	613,0
3	Edu Stock (Stock)		587 (3)					587	587,0
Ļ	Ale Kimura (Kimura)		562 (4)					562	562,0

General Classification of the championship is also incorrect